SUBOXONE® (BUPRENORPHINE-NALOXONE 8/2MG SL FILM)

Before

Check at least 3 of the following feelings before taking your first dose of Suboxone®: →

The worse you feel when you begin the medication, the less chance of a worse withdrawal.

Drink water to moisten your

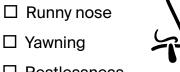
fingers by the outside edges.

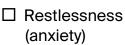
the left or right of the center.

mouth. Hold the film between two

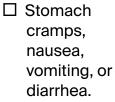
Place Suboxone® Film under your

tongue, close to the base, either to

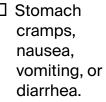












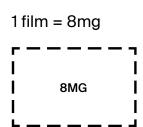






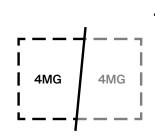
Day 1:

MAXIMUM DOSE OF 12 MG (1 ½ FILM) ON DAY 1.



First dose = 4mg (½ film).

Take 4 mg (1/2 film) extra every 3 hours until feeling normal.



→Write in:

On Day 1, my total dose was:

Day 2:

MAXIMUM DOSE OF 16MG (2 FILMS) ON DAY 2 ONLY IF NEEDED.

Take the total dose you wrote from Day 1 as a first time dose in the morning.

If breakthrough withdrawal symptoms occur within 3 hours after the initial morning dose on Day 2, take 4mg (½ film shown above) every 3 hours until feeling normal.



On Day 2, my total dose was:

Day 3:

AND BEYOND.

Take the total dose you wrote from Day 2 as a first time dose in the morning.

DURING WEEK 1, THE MAXIMUM DAILY DOSE IS 16MG.

Important:

It takes about 4 days of using Suboxone® at the same dose to find the right dose for you.

After the first week, dosing adjustments must be discussed with your healthcare provider.